

# 12V to 28V DC Boost(Step-Up) Converter Specification

### **Revision Record**

Version	Description	Effective Date	Edited by
00	First release	20150810	Edward
01	Remove iron shell series products	20170411	Edward

Confidential Document of ADS Electronics Technology (DG) Co., LTD <a href="https://www.charger-connector.com">https://www.charger-connector.com</a>

Ref. No.: <u>ADS12T28</u> Version: <u>01</u> Date: <u>20170411</u> Page <u>1</u> of <u>11</u>



## **Table of Contents**

1	Pro	duct Overview	2
	1.1	Description	2
	1.2	Features	3
	1.3	Product name definition	3
2	Spe	cification	4
	2.1	12V to 28V5~40A series	4~10
3	Dim	nension	10
4	Use	Attention	11
5	Cus	tomer Service	11

### 1. Product Overview

## 1.1 Description

Model No.	Description	Interface material	Remark
ADS12T28-05AL	12Vdc to 28Vdc 5A	Aluminum alloy shell	74x74x32mm
ADS12T28-08AL	12Vdc to 28Vdc 8A	Aluminum alloy shell	74x74x32mm
ADS12T28-10AL	12Vdc to 28Vdc 10A	Aluminum alloy shell	74x74x32mm
ADS12T28-20AL	12Vdc to 28Vdc 20A	Aluminum alloy shell	150x127x63mm
ADS12T28-25AL	12Vdc to 28Vdc 25A	Aluminum alloy shell	150x127x63mm
ADS12T28-30AL	12Vdc to 28Vdc 30A	Aluminum alloy shell	150x127x63mm
ADS12T28-40AL	12Vdc to 28Vdc 40A	Aluminum alloy shell	220x127x63mm

Confidential Document of ADS Electronics Technology (DG) Co., LTD <a href="https://www.charger-connector.com">https://www.charger-connector.com</a>

Ref. No.: <u>ADS12T28</u> Version: <u>01</u> Date: <u>20170411</u> Page <u>2</u> of <u>11</u>



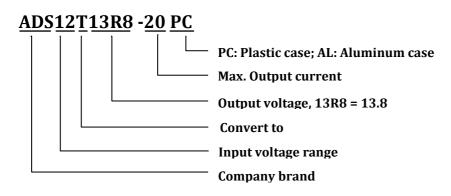
The ADS series dc converter (dc power supply) is consist of Bridge drive switch, PWM pulse circuit, power transformer and rectifier filter circuit, topological structure design guarantee a safety application and high transfer efficiency.

The DC converters are widely used in Military, Avionics, Boat, Yacht, Bus, Vehicles, Golf Cart, Forklift, esweeper, all kind of automotive, posts and telecommunications, communications, electricity, solar system, coal, aerospace, defense, surveillance systems, railway signals, medical equipment, instruments and meters, LED displays, cable TV, AGV, Robot, IoT and other fields. If you can not find a suitable model, we can customize it for you

### 1.2 Features

- 1. Conversion efficiency > 93%
- 2. Pouring Sealed inside, Die-cast aluminum shell
- 3. Non-isolated between input and output
- 4. Anti-Quakeand dust
- 5. Protection level: IP67
- 6. Famous key components brand
- 7. PWM technology and IRF high power transistor
- 8. Sufficient power with synchronous rectification technology.
- 9. Over-voltage, over current, short-circuits, over-temperature protection and auto recovery function.
- 10. Easy installation, Convenient for using and transportation
- 11. Warranty: 2 Year

### 1.3 Product Name Definition





Confidential Document of ADS Electronics Technology (DG) Co., LTD <a href="https://www.charger-connector.com">https://www.charger-connector.com</a>

 Ref. No.:
 ADS12T28
 Version:
 01
 Date:
 20170411
 Page
 3
 of
 11



## 2. Technical Specifications

Model	ADS12T28-05AL				
	Rated voltage	V	12		
	Voltage range	V	9-23		
Input	Conversion efficiency	%	93		
	Positive cable	cm	Red @ 18		
	Negative cable	cm	Black @18		
	Voltage	V	28		
	Voltage range	V	27.9~28.1		
	Working current	Α	5		
	Peak current	Α	8		
Output	Rated power	W	140		
	Power consumption	mA	25		
	Ripple & noise	mV	40		
	Positive cable	cm	Yellow @ 18		
	Negative cable	cm	Black @18		
	Input instant over voltage		Yes		
	Output over current		Yes		
	Output short-circuit		Yes		
	Chip over temperature		Yes		
	Input reverse connect		No, can customize		
Protection function	Output reverse connect		No, can customize		
	Automatic recovery		Yes		
	Water-proof		Yes		
	Quake-proof		Yes		
	Dust-proof		Yes		
	Protection level		IP67		
	Working Temperature	°c	-40 ~+85		
Environment	Working humidity	RH	< 90		
	Storage temperature	°C	-50~+ 90		
	Shell material		Aluminum alloy case		
Conoral	Sealed material	_	Heat organic silicone filled and sealed		
General	Dimension	mm	74*74*32		
	Weight	g	300		

Confidential Document of ADS Electronics Technology (DG) Co., LTD <a href="https://www.charger-connector.com">https://www.charger-connector.com</a>

Ref. No.: <a href="https://www.charger-connector.com">ADS12T28</a>

Version: <a href="https://www.charger-connector.com">01</a>

Date: <a href="https://www.charger-connector.com">20170411</a>

Page <a href="https://www.charger-connector.com">4</a>
of <a href="https://www.charger-connector.com">11</a>



Model		AD	S12T28-08AL
	Rated voltage	V	12
	Voltage range	V	9-23
Input	Conversion efficiency	%	93
	Positive cable	cm	Red @ 18
	Negative cable	cm	Black @18
	Voltage	V	28
	Voltage range	V	27.9~28.1
	Working current	Α	8
	Peak current	Α	10
Output	Rated power	W	224
	Power consumption	mA	25
	Ripple & noise	mV	40
	Positive cable	cm	Yellow @ 18
	Negative cable	cm	Black @18
	Input instant over voltage		Yes
	Output over current		Yes
	Output short-circuit		Yes
	Chip over temperature		Yes
	Input reverse connect		No, can customize
Protection function	Output reverse connect		No, can customize
	Automatic recovery		Yes
	Water-proof		Yes
	Quake-proof		Yes
	Dust-proof		Yes
	Protection level		IP67
	Working Temperature	°C	-40 ~+85
Environment	Working humidity	RH	< 90
	Storage temperature	°C	-50~+ 90
	Shell material		Aluminum alloy case
General	Sealed material		Heat organic silicone filled and sealed
General	Dimension	mm	74*74*32
	Weight	g	300

Ref. No.: <u>ADS12T28</u> Version: <u>01</u> Date: <u>20170411</u> Page <u>5</u> of <u>11</u>



Model		AD	S12T28-10AL
	Rated voltage	V	12
	Voltage range	V	9-23
Input	Conversion efficiency	%	93
	Positive cable	cm	Red @ 16
	Negative cable	cm	Black @16
	Voltage	V	28
	Voltage range	V	27.9~28.1
	Working current	Α	10
	Peak current	Α	13
Output	Rated power	W	280
	Power consumption	mA	25
	Ripple & noise	mV	40
	Positive cable	cm	Yellow @ 16
	Negative cable	cm	Black @16
	Input instant over voltage		Yes
	Output over current		Yes
	Output short-circuit		Yes
	Chip over temperature		Yes
	Input reverse connect		No, can customize
Protection function	Output reverse connect		No, can customize
	Automatic recovery		Yes
	Water-proof		Yes
	Quake-proof		Yes
	Dust-proof		Yes
	Protection level		IP67
	Working Temperature	°C	-40 ~+85
Environment	Working humidity	RH	< 90
	Storage temperature	°C	-50~+ 90
	Shell material		Aluminum alloy case
General	Sealed material		Heat organic silicone filled and sealed
General	Dimension	mm	74*74*32
	Weight	g	300

Ref. No.: <u>ADS12T28</u> Version: <u>01</u> Date: <u>20170411</u> Page <u>6</u> of <u>11</u>



Model		AD	S12T28-20AL
	Rated voltage	V	12
	Voltage range	V	9-22
Input	Conversion efficiency	%	91
	Positive polarity		Left terminal mark with "INPUT"
	Negative polarity		Mid terminal mark with "GND"
	Voltage	V	28
	Voltage range	V	27.9~28.1
	Working current	А	20
	Peak current	А	28
Output	Rated power	W	560
	Power consumption	mA	70
	Ripple & noise	mV	200
	Positive polarity		Right terminal mark with "OUTPUT"
	Negative polarity		Mid terminal mark with "GND"
	Input instant over voltage		Yes
	Output over current		Yes
	Output short-circuit		Yes
	Chip over temperature		Yes
	Input reverse connect		No, can customize
Protection function	Output reverse connect		No, can customize
	Automatic recovery		Yes
	Water-proof		Yes
	Quake-proof		Yes
	Dust-proof		Yes
	Protection level		IP67
	Working Temperature	°C	-40 ~+85
Environment	Working humidity	RH	< 90
	Storage temperature	°C	-50~+ 90
	Shell material		Aluminum alloy case
General	Sealed material		Heat organic silicone filled and sealed
General	Dimension	mm	150*127*63
	Weight	g	1600

Ref. No.: <u>ADS12T28</u> Version: <u>01</u> Date: <u>20170411</u> Page <u>7</u> of <u>11</u>



Model		AD	S12T28-25AL
	Rated voltage	V	12
	Voltage range	V	9-22
Input	Conversion efficiency	%	91
	Positive polarity		Left terminal mark with "INPUT"
	Negative polarity		Mid terminal mark with "GND"
	Voltage	V	28
	Voltage range	V	27.9~28.1
	Working current	Α	25
	Peak current	Α	28
Output	Rated power	W	700
	Power consumption	mA	70
	Ripple & noise	mV	200
	Positive cable	cm	Right terminal mark with "OUTPUT"
	Negative cable	cm	Mid terminal mark with "GND"
	Input instant over voltage		Yes
	Output over current		Yes
	Output short-circuit		Yes
	Chip over temperature		Yes
	Input reverse connect		No, can customize
Protection function	Output reverse connect		No, can customize
	Automatic recovery		Yes
	Water-proof		Yes
	Quake-proof		Yes
	Dust-proof		Yes
	Protection level		IP67
	Working Temperature	°c	-40 <b>~</b> +85
Environment	Working humidity	RH	< 90
	Storage temperature	°C	-50~+ 90
	Shell material		Aluminum alloy case
General	Sealed material		Heat organic silicone filled and sealed
General	Dimension	mm	150*127*63
	Weight	g	1600

Ref. No.: <u>ADS12T28</u> Version: <u>01</u> Date: <u>20170411</u> Page <u>8</u> of <u>11</u>



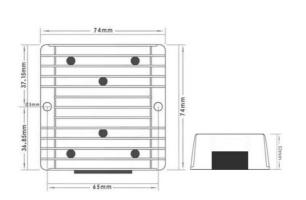
Model		AD	S12T28-30AL
	Rated voltage	V	12
	Voltage range	V	9-22
Input	Conversion efficiency	%	91
	Positive polarity		Left terminal mark with "INPUT"
	Negative polarity		Mid terminal mark with "GND"
	Voltage	V	28
	Voltage range	V	27.9~28.1
	Working current	Α	30
	Peak current	Α	32
Output	Rated power	W	840
	Power consumption	mA	70
	Ripple & noise	mV	200
	Positive cable	cm	Right terminal mark with "OUTPUT"
	Negative cable	cm	Mid terminal mark with "GND"
	Input instant over voltage		Yes
	Output over current		Yes
	Output short-circuit		Yes
	Chip over temperature		Yes
	Input reverse connect		No, can customize
Protection function	Output reverse connect		No, can customize
	Automatic recovery		Yes
	Water-proof		Yes
	Quake-proof		Yes
	Dust-proof		Yes
	Protection level		IP67
	Working Temperature	°C	-40 ~+85
Environment	Working humidity	RH	< 90
	Storage temperature	°C	-50~+ 90
	Shell material		Aluminum alloy case
General	Sealed material		Heat organic silicone filled and sealed
General	Dimension	mm	150*127*63
	Weight	g	1600

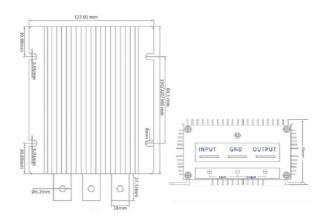
Ref. No.: <u>ADS12T28</u> Version: <u>01</u> Date: <u>20170411</u> Page <u>9</u> of <u>11</u>



Model	ADS12T28-40AL				
	Rated voltage	V	12		
	Voltage range	V	9-22		
Input	Conversion efficiency	%	91		
	Positive polarity		Left terminal mark with "INPUT"		
	Negative polarity		Mid terminal mark with "GND"		
	Voltage	V	28		
	Voltage range	V	27.9~28.1		
	Working current	Α	40		
	Peak current	Α	45		
Output	Rated power	W	1120		
	Power consumption	mA	70		
	Ripple & noise	mV	200		
	Positive cable	cm	Right terminal mark with "OUTPUT"		
	Negative cable	cm	Mid terminal mark with "GND"		
	Input instant over voltage		Yes		
	Output over current		Yes		
	Output short-circuit		Yes		
	Chip over temperature		Yes		
	Input reverse connect		No, can customize		
Protection function	Output reverse connect		No, can customize		
	Automatic recovery		Yes		
	Water-proof		Yes		
	Quake-proof		Yes		
	Dust-proof		Yes		
	Protection level		IP67		
	Working Temperature	°C	-40 ~+85		
Environment	Working humidity	RH	< 90		
	Storage temperature	°C	-50~+ 90		
	Shell material		Aluminum alloy case		
Conoral	Sealed material		Heat organic silicone filled and sealed		
General	Dimension	mm	220*127*63		
	Weight	g	2300		

## 3. Dimension





Confidential Document of ADS Electronics Technology (DG) Co., LTD <a href="https://www.charger-connector.com">https://www.charger-connector.com</a>

Ref. No.: <u>ADS12T28</u> Version: <u>01</u> Date: <u>20170411</u> Page <u>10</u> of <u>11</u>



#### 4. Use Attention

- 1. In strict accordance with the polarity to connect, input positive is Red (+), negative is Black (-), reverse connect will damage the converter, output positive is Yellow (+),negative is Black (-), reverse connect will will damage the using facility.
- 2. In order to ensure the converter can get high efficiency output voltage and power, please make sure the sufficient input current and voltage supply.
  - 3. If the multi-output application, please balance each of the load, please don't tie the entire load together.
- 4. If the load long time work over 80% of rated power, need to lock the converter tightly with extend metal for heat dissipation, if the load power under or equal 80%, shall be more reliable and safe.
- 5. The converter is Non-isolated one, if you look for the converter input voltage higher than output 40V, please select the isolated converter.
  - 6. The converter can't use to charge battery

### 4. Customer services

Warranty is 2 year, free maintenance service will be offered when there is quality problem since the date of pur chase.

If maintenance or adjustment is needed within guarantee period and in the scope of our warranty, please contact our service center

The expense will be absorbed by customer side if any of the following situations happens:

- 1. Fault was due to maintenance or adjustment without checking or permission of our factory.
- 2. Fault was caused by manmade, or disassemble by customer side or use of overload, or other natural disasters within the warranty period.
  - 3. Converter was burnt because of incorrect usage of power supply or too high current.

All products have been checked and packaged with ESD bag in good condition before dispatch, in case the item was damaged, please feedback us within 30 days of receipt, we will provide the free replacement, no refunds are offered.

Please contact us through email: <a href="mailto:services@charger-connector.com">services@charger-connector.com</a>, we will response you within 24-48 hours.

### OEM:

- 1. LOGO and Label can be customized, please offer us the model number and logo original file.
- 2. Parameters and functions can be customized, please offer the details
- 4. Package can be customized, please provide us the original file.

### Payment Terms:

T/T in advance, PayPal, Alipay

### **Lead Time:**

- 1. Customized samples will be delivered from our factory within 20 working days.
- 2. General orders will be delivered from our factory within 3~7 working days.
- 3. Big orders(over 10Kpcs) will be delivered from our factory within 10~25 working days

Confidential Document of ADS Electronics Technology (DG) Co., LTD <a href="https://www.charger-connector.com">https://www.charger-connector.com</a>

Ref. No.: ADS12T28 Version: 01 Date: 20170411 Page 11 of 11